SPXFLOW

Internally Heated Desiccant Dryers

DEA SERIES 330 - 4,333 scfm



> Pneumatic Products

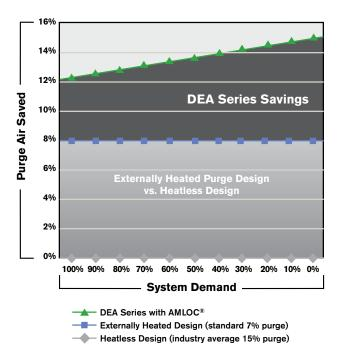
o

Since 1946, the world has turned to SPX FLOW's Pneumatic Products brand for the quality and service demanded by the most critical of applications. Global leaders of industry require durable components that deliver unquestionable reliability. Our precision engineered components and designs deliver outstanding service life and operational longevity. Invest in our experience and gain annuities that will grow for years.

Based in Charlotte, North Carolina, SPX FLOW is a leading global supplier of highly engineered flow components, process equipment and turn-key systems, along with the related aftermarket parts and services, into the food and beverage, power and energy and industrial end markets. SPX FLOW has more than \$2 billion in annual revenues and approximately 8,000 employees with operations in over 35 countries and sales in over 150 countries around the world. To learn more about SPX FLOW, please visit our website at www.spxflow.com

Extraordinary Efficiency - By Design

DEA Series dryers stand apart from the ordinary. Everyone knows, heat rises. Our down flow drying process takes advantage of that principle. In regeneration mode, the stored heat of adsorption and equi-distant bed heating ensure consistent bed temperatures. Rising heat provides natural bed convection, to evacuate the water vapor. Operating at full-load, a mere 3% of purge gas assists this process. DEA Series dryers approach 97% efficiency, by design.



ANNUAL ENERGY SAVINGS

Regeneration Cost by Technology¹

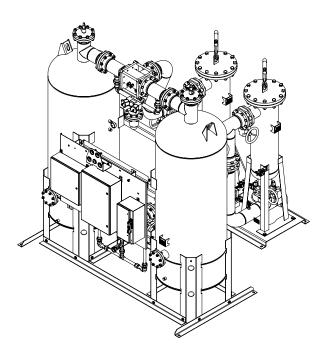
Average Air Demand flow scfm		Typical Heatless Design Cost of 15% Purge	Typical Externally Heated Design Cost of 7% Purge	DEA Series With AMLOC® 3% Purge	
100%	2,000	\$39,210	\$18,298	\$7,842	
100%	2,000	φ39,210	\$10,290	Ψ1,042	
90	1,800	39,210	18,298	6,352	
75	1,500	39,210	18,298	4,705	
50	1,000	39,210	18,298	2,941	
35	700	39,210	18,298	961	
20	400	39,210	18,298	314	

¹Assumes 5 scfm per HP, 8760 hours of operation per year, 10 cents per kW/h

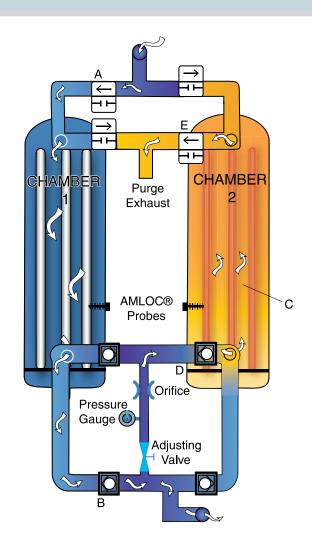
How It Works

Moist, filtered compressed air enters downflow drying Chamber 1 through valve (A). Water vapor is adsorbed onto the desiccant and dry compressed air exits through valve (B) where, abrasive desiccant dust is captured by a high-temperature afterfilter. In regeneration mode, balanced heat distribution in Chamber 2 comes from natural heat-of-adsorption and the Equi-distant heater tube system (C) to release the water vapor. A mere 2-3% of dry process air (D) directs the water vapor evacuation through valve (E) and a muffler. Once desorbed, the heater turns off and cool dry purge air continues to pass to cool the bed. Then, valve (E) closes and Chamber 2 is repressurized. No further energy will be consumed until AMLOC® determines the on-line bed is fully utilized. Whereupon, operations will switch and Chamber 1 will be regenerated.


AMLOC® governs this process with precision as the capacitance probes sense the dielectric strength water vapor imparts on the desiccant. Low moisture loads extend the drying cycle while eliminating energy use. Fewer flow reversals and minimal thermal stress yields longer desiccant and valve life. Serious performance, reliability and energy savings result as energy consumption mirrors plant air usage.



DEA Series Flow Diagram



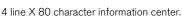
DEA Series - Key Product Features





AMLOC® Energy Optimizer Synoptic indication of Process Phases

RS-485 connection providing MODBUS RTU communication or Ethernet connection providing MODBUS TCP communication available.





Optional A/B PLC with Z-Purge

protection

PLC controller with 4" color HMI is now available as an affordable, preengineered option. This units touch screen interface offers real-time, graphical monitoring of the dryers operation. Advanced communication includes RS-232/RS-485, ethernet and USB connections

Exclusive Feature Details

PROCESS QUALITY VALVES - ENGINEERED SIMPLICITY

Standard off-the-shelf valves under preformed on critical air dryer applications so we engineered our own. Tested under adverse conditions without failure in excess of 500,000 cycles, our full port, air-operated Century Series poppet valves feature stainless steel internals. To protect against wear, a friction-free PTFE coating is applied to all wear surfaces. Corrosion resistant and non-lubricated, these valves were engineered to withstand elevated temperatures, clogging and erosion caused by abrasive desiccant dust. These are the best valves in the industry - period.





SMarT ADC CONTROL SYSTEM

The SMarT ADC is an update to our time tested, user-friendly electronic synoptic controller for heatless dryer applications. The SMarT ADC builds upon the success of the legendary ADC control system adding new and innovative features.

The SMarT ADC Controller utilizes dual micro-processors to provide advanced communications and improved analog sensor support. The application processor provides the control functions and advanced communications options. The analog microprocessor performs the analog processing tasks including taking readings from various process sensors and communicating this data to the application processor. The application processor is a new microcontroller that has the built-in capability to communicate via Ethernet. This capability can be used to communicate over factory ethernet connections and the internet. This connection allows users to remotely monitor via the web interface their equipments performance, diagnostics, and status indicators.

Additional communications compatibility is provided via the RS-485 connection allowing the controller to communicate with ModBus applications.



AUTOMATED MOISTURE LOAD CONTROL (AMLOC®):

Today's air system auditors know that it is rare to find a dryer that operates under full-load conditions. That is why AMLOC® is standard equipment on every DEA Series dryer we build. AMLOC® energy management systems continue to generate tens-of-thousands of dollars in energy saving annuities for industry leaders. Our exclusive ceramic coated, stainless steel capacitance probes sense the dielectric strength imparted upon the desiccant by the extracted water vapor. Capable of identifying an aging or fouled bed, the heating and purge cycles are managed with precision. AMLOC® reduces cycle frequency to extend component life, ensures consistent dew points, and averages < 1% purge gas consumption. Lifetime probe warranty and never needs calibration.



Exclusive Feature Details Continued

PCC & PCS SERIES FILTRATION

Critical applications and hostile environments demand premium grade products. Global industry leaders rely on PCS & PCC Series filters for their unmatched quality, durability and reliability in tough applications. PPC's large flow filters meet the challenge and provide contaminant protection for the premium grade desiccants used in our dryers as well as contaminant sensitive applications. Power plants, paper mills, refineries, and petro-chemical installations are a few examples of the challenging environments that rely on PPC filters for lasting protection.

SPXFLOW

Product Feature List

Filtration

Piped Prefilter and Afterfilter Filtration Standard

AMLOC® Energy Management System

PTFE coated, stainless steel capacitance sensor, lifetime probe warranty, never needs calibration Standard

Desiccant:

Premium Grade Activated Alumina Standard

Moisture Indicator

Aquadex® Visual, Color Change Standard

ADC Control System w/ AMLOC® Intelligence

Energy Management System - Automatic Savings	Standard
Extended drying cycles - long component life	Standard
RS-485 port- communications capable	Standard
Operational History Log Stores 20 Events - Simplifies Trouble-Shooting	Standard
Synoptic display with active flow path illumination LEDs	Standard
Class 1, Groups C & D, Division II	Optional

PLC Control

A/B Micro 800 Series PLC, 4" Color Touchscreen HMI, NEMA 4X Fiberglass Enclosure, RS-485 Modbus RTU, Ethernet, RS-232, USB

Information Center

Back-lit LCD - Visual Clarity In Diverse Lighting Conditions	Standard
4 categories: Dryer Status, Service, History, Configuration	Standard
Warning & Alarm Lights	Standard

Alarm Protection Parameters:

Alarm Failures: Depressurization Repressurization On-line Pressure, Thermocouple, Heater Over-Temperature	Standard
Warning: AMLOC® Failure, High Humidity	Standard
Service Reminders: Valves, Desiccant, Filters	Standard

Additional Optional Features

•	
Z-Purge - CL1-Div2 Hazardous locations	Optional
Tower personnel protection	Optional

Premium Desiccant:

The DEA utilizes a high performance three layer desiccant bed that consist of:



Top Layer Protective Activated Alumina



Middle Layer - Bulk drying Silica Gel



Bottom Layer - Polishing Molecular Sieve

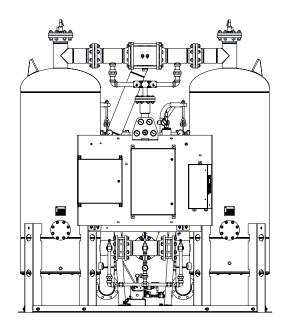
Each desiccant selected and engineered to provide our most energy efficient desiccant drying solution.

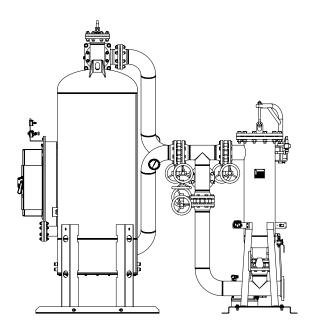
Product Specifications

DRYER MODEL	INLET ¹ FLOW SCFM	HEATER QTY PER CHAMBER	KW PER CHAMBER 480v	AVG KW PER DAY 480v		ENSIC NCHE			INLET/OUTLET ² CONNECTIONS IN	MOUNTED Prefilter	FILTRATION AFTERFILTER
8120DEA	330	9	7.4	97	120	65	52	1,725	1 1/2"NPT	PCS15001SU	PCS15001HT
8140DEA	410	12	10	130	121	66	52	2,050		PCS15001SU	PCS15001HT
8160DEA	538	15	12.4	162	121	68	55	2,475	2"NPT	PCS16001SU	PCS16001HT
8180DEA	687	18	14.9	195	121	76	55	2,625		PCS18001SU	PCS18001HT
8200DEA	867	21	17.3	227	123	77	55	3,125	3"FLG	PCS112001SU	PCS112001HT
8220DEA	1143	24	19.8	345	126	88	56	3,825		PCS112001SU	PCS112001HT
8240DEA	1269	30	24.8	476	127	88	80	4,510		PCC114003SU	PCC114003HT
8260DEA	1467	33	27.2	476	131	92	79	5,035	4"FLG	PCC118003SU	PCC118003HT
8280DEA	1761	39	32.2	563	131	98	82	5,335		PCC118003SU	PCC118003HT
8300DEA	2034	45	37.1	648	131	106	82	7,855		PCC124004SU	PCC124004HT
8360DEA	2900	51	51	820	138	117	96	10,250	6"FLG	PCC136003SU	PCC136003HT
8420DEA	4333	66	66	1060	143	133	100	13,925		PCC148004SU	PCC148004HT

¹ Performance data per CAGI Standard ADF 200 for Dual–Tower Regenerative Desiccant Compressed Air Dryer. Rating conditions are 100°F (37.8°C) inlet, 100 psig (6.9 bar) inlet pressure, 100% relative humidity, 100°F (37.8°C) ambient temperature.

² Dimensions, Weights & Inlet/Outlet Connections based on F-01 pre-piped filter options. Consult factory for sizing assistance. Larger models available.





330 - 4,333 scfm

SPXFLOW

Global locations

USA

SPX FLOW

4647 SW 40th Avenue

Ocala, Florida 34474-5788

United States of America

P: (352) 873-5793

E: ppc.americas@spxflow.com

CANADA

SPX FLOW

1415 California Avenue

Brockville, Ontario K6V 7H7

Canada

P: 613-345-2280

E: ft.canada@spxflow.com

APAC

SPX FLOW ASIA PACIFIC

2F, Treasury Building

1568 Hua Shan Road

Shanghai 20000523

Peoples Republic of China

P: +86 21 2208 5888

EMEA

SPX FLOW ETTEN-LEUR BV

Munnikenheiweg 41

4879NE Etten-Leur

The Netherlands

P: +31 (0)76 5085545

E: ppc.emea@spxflow.com

SPX FLOW INC.

4647 SW 40th Avenue

Ocala, Florida 34474-5788 U.S.A.

P: (352) 873-5793

F: (352) 873-5770

E: ppc.americas@spxflow.com

www.spxflow.com/pneumatic-products

SPX FLOW, Inc. reserves the right to incorporate our latest design and material changes without notice or obligation.

Design features, materials of construction and dimensional data, as described in this bulletin, are provided for your information only and should not be relied upon unless confirmed in writing. Please contact your local sales representative for product availability in your region. For more information visit www.spxflow.com.

The green ">" and "X" are trademarks of SPX FLOW, Inc.

DEA_NA Version: 02/2017 Issued: 10/2016